

## **Test Report**

ISOLA GROUP

號碼(No.): CV/2019/B0062 日期(Date): 2019/11/26 頁數(Page): 1 of 12

以下測試樣品係由申請廠商所提供及確認 (The following sample(s) was/were submitted and identified by/on behalf of the applicant as):

樣品名稱(Sample Description) LAMINATE 樣品型號(Style/Item No.) ASTRA MT77 收件日期(Sample Receiving Date) 2019/11/12

測試期間(Testing Period) 2019/11/12 to 2019/11/26

測試結果(Test Results) : 請參閱下一頁 (Please refer to following pages).

Signed for and behalf of SĞS TAIWAN LTD. Chemical Laboratory - Taipei



## **Test Report**

ISOLA GROUP

號碼(No.): CV/2019/B0062 日期(Date): 2019/11/26 頁數(Page): 2 of 12

#### 測試結果(Test Results)

測試部位(PART NAME)No.1 : 銅色片狀 (COPPER COLORED SHEET)

測試項目 (Test Items)	單位 (Unit)	測試方法 (Method)	MDL	結果 (Result)
,,	(OHI U)	(Method)		No. 1
鹵素 / Halogen				
鹵素(氟)/ Halogen-Fluorine (F) (CAS No.: 14762-94-8)	mg/kg		50	n. d.
鹵素(氯)/ Halogen-Chlorine(C1) (CAS No.: 22537-15-1)	mg/kg	參考BS EN 14582 (2016),以離子層析 儀分析. / With reference to BS EN 14582 (2016). Analysis was performed by IC.	50	n. d.
鹵素(溴)/ Halogen-Bromine (Br) (CAS No.: 10097-32-2)	mg/kg		50	8310
鹵素(碘)/ Halogen-Iodine(I)(CAS No.: 14362-44-8)	mg/kg		50	n. d.
全氟辛烷磺酸 / Perfluorooctane sulfonates (PFOS-Acid, Metal Salt, Amide)	mg/kg	參考US EPA 3550C (2007),以液相層析/質譜儀檢測. / With reference to US EPA 3550C (2007). Analysis was	10	n. d.
全氟辛酸 / PFOA (CAS No.: 335-67-1)	mg/kg	performed by LC/MS.	10	n. d.
四溴雙酚-A / Tetrabromobisphenol A (TBBP-A) (CAS No.: 79-94-7)	mg/kg	参考Global SOP RSTS-E&E-121 (2012) ,以液相層析/質譜儀分析. / With reference to Global SOP RSTS-E&E- 121 (2012). Analysis was performed by LC/MS.	10	n. d.
雙酚 A / Bisphenol A (CAS No.: 80-05-7)	mg/kg	參考RSTS-CHEM-239-1 (2016),以超高 效能液相層析串聯質譜儀檢測. / With reference to RSTS-CHEM-239-1 (2016). Analysis was performed by UPLC-MSMS.	1	n. d.
聚氯乙烯 / Polyvinyl chloride (PVC)	**	以紅外光譜分析及焰色法檢測. / Analysis was performed by FTIR and FLAME Test.	-	Negative



## **Test Report**

ISOLA GROUP

號碼(No.): CV/2019/B0062 日期(Date): 2019/11/26 頁數(Page): 3 of 12

測試項目 (Test Items)	單位 (Unit)	測試方法 (Method)	MDL	結果 (Result) No.1
砷 / Arsenic (As)	mg/kg		2	n. d.
鈹 / Beryllium (Be)	mg/kg	参考US EPA 3052 (1996),以感應耦合 電漿發射光譜儀檢測. / With reference to US EPA 3052 (1996). Analysis was performed by ICP-OES.	2	n. d.
绨 / Antimony (Sb)	mg/kg		2	n. d.
鎳 / Nickel (Ni)	mg/kg		2	n. d.
錫 / Tin (Sn)	mg/kg		2	n. d.
磷 / Phosphorus (P)	mg/kg		2	15. 1
二丁基錫 / Dibutyl Tin (DBT)	mg/kg	参考ISO 17353 (2004),以氣相層析儀 /火焰光度偵測器檢測. / With reference to ISO 17353 (2004). Analysis was performed by GC/FPD.	0.03	n. d.
三丁基錫 / Tributyl Tin (TBT)	mg/kg		0.03	n. d.
二辛基錫 / Dioctyl Tin (DOT)	mg/kg		0.03	n. d.
三苯基錫 / Triphenyl Tin (TphT)	mg/kg		0.03	n. d.
氧化雙三丁基錫 / Bis(tributyltin)oxide (TBTO) (CAS No.: 56-35-9)	mg/kg	參考ISO 17353 (2004),以氣相層析儀/火焰光度偵測器檢測;由三丁基錫測試結果計算得之. / With reference to ISO 17353 (2004). Analysis was performed by GC/FPD. Calculated from the result of Tributyl Tin (TBT).	0.03 (▲)	n. d.

### 備註(Note):

- 1. mg/kg = ppm; 0. 1wt% = 1000ppm
- 2. MDL = Method Detection Limit (方法偵測極限值)
- 3. n.d. = Not Detected (未檢出)
- 4. "-" = Not Regulated (無規格值)
- 5. \*\*= Qualitative analysis (No Unit) 定性分析(無單位)
- 6. Negative = Undetectable 陰性(未負測到); Positive = Detectable 陽性(已負測到)
- 7. (▲): MDL是針對元素/測試化合物之評估. / The MDL was evaluated for element / tested substance.

換算公式 (Conversion Formula): AX = A x F

AX	A	F
氧化雙三丁基錫 / Bis(tributyltin)oxide (TBTO)	三丁基錫 / Tributyl Tin (TBT)	1.024

參數換算表 / Parameter Conversion Table: http://twap.sgs.com/sgsrsts/chn/download-REACH\_tw.asp



## **Test Report**

ISOLA GROUP

號碼(No.): CV/2019/B0062 日期(Date): 2019/11/26 頁數(Page): 4 of 12

#### PFOS参考資訊(Reference Information): 持久性有機污染物 POPs - (EU) 2019/1021

PFOS濃度在物質或製備中不得超過0,001%(10ppm),在半成品、成品或零部件中不得超過0,1%(1000ppm),在紡織品或塗 層材料中不得超過1µg/m²。

(Outlawing PFOS as substances or preparations in concentrations above 0.001% (10ppm), in semi-finished products or articles or parts at a level above 0.1%(1000ppm), in textiles or other coated materials above  $1\mu g/m^2$ .)

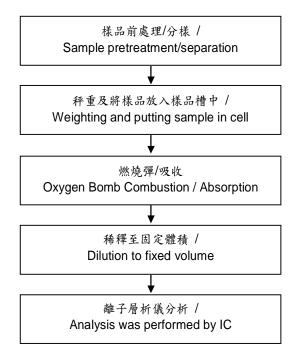


ISOLA GROUP

號碼(No.): CV/2019/B0062 日期(Date): 2019/11/26 頁數(Page): 5 of 12

### 鹵素分析流程圖 / Analytical flow chart - Halogen

測試人員: 陳恩臻 / Technician: Rita Chen 測試負責人:張啟興 / Supervisor: Troy Chang



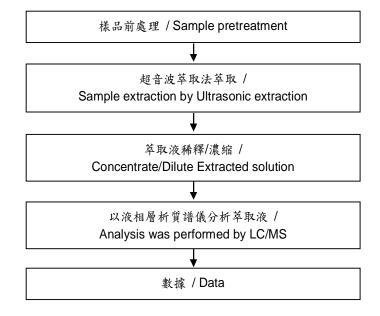


ISOLA GROUP

號碼(No.): CV/2019/B0062 日期(Date): 2019/11/26 頁數(Page): 6 of 12

#### 全氟辛酸/全氟辛烷磺酸分析流程圖 / Analytical flow chart - PFOA/PFOS

- 測試人員:涂雅苓 / Technician: Yaling Tu
- 測試負責人:張啟興 / Supervisor: Troy Chang



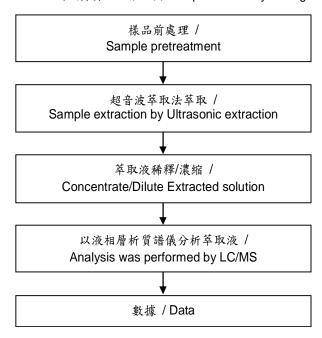


ISOLA GROUP

號碼(No.): CV/2019/B0062 日期(Date): 2019/11/26 頁數(Page): 7 of 12

### 四溴雙酚-A 分析流程圖 / Analytical flow chart - TBBP-A

- 測試人員:涂雅苓 / Technician: Yaling Tu
- 測試負責人:張啟興 / Supervisor: Troy Chang





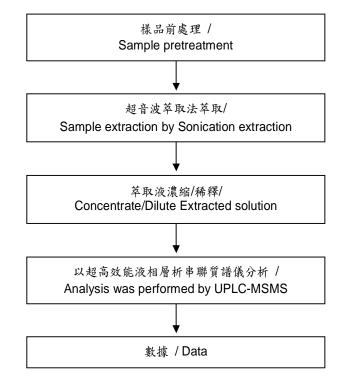
ISOLA GROUP

號碼(No.): CV/2019/B0062 日期(Date): 2019/11/26 頁數(Page): 8 of 12

#### 雙酚A分析流程圖 / Analytical flow chart - Bisphenol A

測試人員:涂雅苓 / Technician: Yaling Tu

測試負責人:張啟興 / Supervisor: Troy Chang



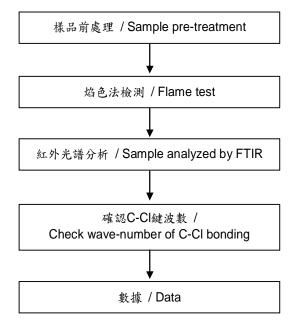


ISOLA GROUP

頁數(Page): 9 of 12 號碼(No.): CV/2019/B0062 日期(Date): 2019/11/26

### 聚氯乙烯物質判定分析流程圖 / Analysis flow chart - PVC

- 測試人員:涂雅苓 / Technician: Yaling Tu
- 測試負責人:張啟興 / Supervisor: Troy Chang





## **Test Report**

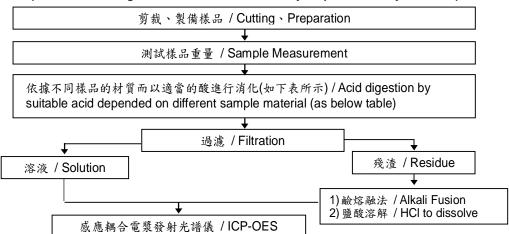
ISOLA GROUP

號碼(No.): CV/2019/B0062 日期(Date): 2019/11/26 頁數(Page): 10 of 12

根據以下的流程圖之條件,樣品已完全溶解。 / These samples were dissolved totally by pre-conditioning method according to below flow chart.

測試人員:陳恩臻 / Technician: Rita Chen 測試負責人:張啟興 / Supervisor: Troy Chang

#### 元素以 ICP-OES 分析的消化流程圖 (Flow Chart of digestion for the elements analysis performed by ICP-OES)



鋼,銅,鋁,焊錫 / Steel, copper, aluminum, solder	王水,硝酸,鹽酸,氫氟酸,雙氧水 / Aqua regia, HNO <sub>3</sub> , HCI, HF, H <sub>2</sub> O <sub>2</sub>
玻璃 / Glass	所破
金,鉑,鉅,陶瓷 / Gold, platinum, palladium, ceramic	
	王水 / Aqua regia
銀 / Silver	硝酸 / HNO <sub>3</sub>
塑膠 / Plastic	硫酸,雙氧水,硝酸,鹽酸 / H <sub>2</sub> SO <sub>4</sub> , H <sub>2</sub> O <sub>2</sub> , HNO <sub>3</sub> , HCl
其他 / Others	加入適當的試劑至完全溶解 / Added appropriate
	reagent to total digestion



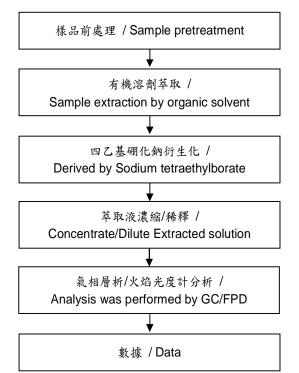
ISOLA GROUP

頁數(Page): 11 of 12 號碼(No.): CV/2019/B0062 日期(Date): 2019/11/26

#### 有機錫分析流程圖 / Analytical flow chart - Organic-Tin

測試人員:涂雅苓 / Technician: Yaling Tu

測試負責人:張啟興 / Supervisor: Troy Chang






## **Test Report**

ISOLA GROUP

號碼(No.): CV/2019/B0062 日期(Date): 2019/11/26 頁數(Page): 12 of 12

\* 照片中如有箭頭標示,則表示為實際檢測之樣品/部位. \* (The tested sample / part is marked by an arrow if it's shown on the photo.)

CV/2019/B0062



\*\* 報告結尾 (End of Report) \*\*